CALIFORNIA MIDDLE MARKET INDICATOR

CALIFORNIA MIDDLE

MARKET GROWTH

OVER THE PAST 12

7.5%

Past 12 Months

MONTHS

National

3Q

2014

CALIFORNIA GROWTH



Revenue Growth vs. National

5.2%

CALIFORNIA MIDDLE MARKET GROWTH OVER THE NEXT 12 MONTHS

5.5%

Next 12 Months National **Employment Growth**

1.4%

CALIFORNIA MIDDLE MARKET GROWTH OVER THE PAST 12 MONTHS

3.5%

Past 12 Months National 3.2%

CALIFORNIA MIDDLE MARKET GROWTH OVER THE NEXT 12 MONTHS

3.6%

Next 12 Months National

California companies are less confident than their peers



GLOBAL ECONOMY

The state of the s

NATIONAL ECONOMY

66°

↑ LOCAL ECONOMY

75%

Preparing for growth through capital investment

Middle market companies in California are sending a strong message that they are poised to invest.



||||||||| VS. NATIONAL MIDDLE MARKET |||||||||

54%

67%

74%

FOR MORE INFORMATION VISIT MIDDLEMARKETCENTER.ORG





In Collaboration With



MEET CALIFORNIA'S MIGHTY MIDDLE MARKET

California's Middle Market Defined

ANNUAL REVENUE

\$10MM—\$1B

GENERATING

\$725B

IN ANNUAL REVENUE

MORE THAN

16,500

BUSINESSES











REPRESENTS

0.7%

OF ALL CALIFORNIA COMPANIES



GENERATES

22%

OF ALL CALIFORNIA
BUSINESS REVENUE







EMPLOYS

29%

OF THE CALIFORNIA WORKFORCE



Diverse



BUSINESS SERVICES **27.0%**



MANUFACTURING 18.0%



wholesale **15.0%**



FINANCE, INSURANCE, REAL ESTATE

8.0%



construction 8.0%



11.0%



5.0%



AGRICULTURE 2.0%



TRANSPORTATION, COMMUNICATIONS, UTILITIES

5.0%

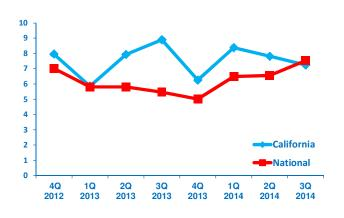
CALIFORNIA MIDDLE MARKET INDICATOR

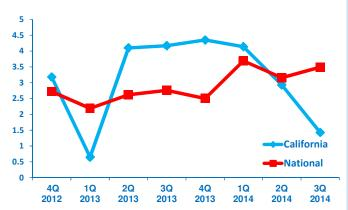
3Q 2014

CALIFORNIA GROWTH **VS. NATIONAL**

Revenue Growth past 12 months

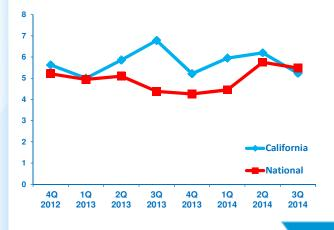
Employment Growth past 12 months

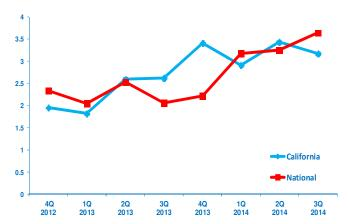




Revenue Growth next 12 months







MIDDLEMARKETCENTER.ORG



THE OHIO STATE UNIVERSITY FISHER COLLEGE OF BUSINESS

In Collaboration With

